Ref.No: JR_0002_2.2



Judging Rules

BOOGIE WOOGIE GUIDELINES FOR JUDGES

Version: 2.2 Date: 05/02/2020

Author(s): BW Commission

Date of WRRC Presidium approval: 19/02/2020

Visa:

on behalf of WRRC Presidium Mr. Patrice DE LA TORRE WRRC VP Legal Affairs

This booklet may not be reproduced or translated in whole or in part in any manner without the permission of The World Rock'n'Roll Confederation Presidium.



Version	Description of modifications
1.0	Rewritten version
1.1	New weighting of criteria : - L&F : 10pts → 15pts - Music interpretation : 30pts → 25pts
1.2	Distribution of points moved to TR_0007 – Boogie Woogie Regulation & Slight changes of judging benchmarks

Ref.No : JR_0002_2.2 Page 2/12



SUMMARY

1	Introduction	. 4
2	Dance Technique	. 4
	Boogie Woogie Basics (0-5)	. 4
	Lead and Follow – Basic Dancing – Harmony (0-5)	. 5
	Dance Performance (0-4)	. 7
	Bonus (0,5-1)	. 7
3	Dance Figures	.8
	Execution - (0-5)	. 8
	Difficulty and Variety – (0-4)	. 8
	Bonus - (0,5-1)	. 8
4	Music Interpretation	.9
	With Advanced and Highlight Dance Figures (0-5)	. 9
	Spontaneous Interpretation (0-4)	10
	Bonus (0,5-1)	10
5	Short summary of all categories1	11
	Boogie Woogie Basics	11
	Lead&Follow, Basic Dancing, Harmony, Dance Performance	11
	Dance Figures (How do they present)	11
	Music Interpretation (What do they present)	11

Ref.No: JR_0002_2.2



1 Introduction

The aim of this document is to provide clear guidelines to the judges in order to assess the performance of the couple following the Boogie Woogie Regulations.

It also supports the judges in all aspects to do an efficient, fair and correct judgment with full transparency.

Marks will be provided by the judge, this will be converted in points following the associated percentage in each criteria.

2 Dance Technique

Dance technique is the underlying basic factor and the way to achieve dance excellence.

First, the judge needs to control if the couple is dancing in the beat during the entire round, if not the judge needs to use the OUT OF THE BEAT table.


Note: If the couple or one dancer is out of the beat for less than 1 bar, the judge will use the OUT OF THE RHYTHM table (Please refer to the Basic Step section)

Out of Beat	< 1 Bar	> 1 Bar		> 4 Bars
		1 Time	2 Times	1 Time
Dance Technique all criteria	Please refer to the BW Basic Out of	Max 2	Max 1	0
Music Interpretation all criteria	rhythm table			


Boogie Woogie Basics (0-5)

For the Boogie Woogie Basics Woman and Man are evaluated separately.

Woman



Man



0-5 Rhythm/Foot technique

0-2 low level (three recurrent mistakes), 3 medium low level (two recurrent mistakes),

4 medium level (one recurrent mistakes), 4.5 good (mistakes sometimes), 5 high level

Ref.No: JR_0002_2.2 Page 4/12



To evaluate the Boogie Woogie Basic (Marks from 0 to 5) the judge will need to follow the following steps:

The Judge will analyse recurrent mistakes on each element of the BW basics for the entire round - &1&2 / &3&4 (triple) / &5&6 (triple)

Group 5 => If the judge does not see any mistakes

Group 4 => If the judge doesn't see any recurrent mistake but only sometimes some mistakes on an element of the BW basics

Group 3 => If the judge see 1 recurrent mistake on 1 element of the BW basics

Group 2 => If the judge see 2 recurrent mistakes on 2 elements of the BW basics

Group 1 => If the judge see 3 recurrent mistakes on 3 elements of the BW basics


Example:

- If the follower is doing 1 recurrent mistake on the "&1&2" element of the BW basics like a Kick Change instead of a Kick Ball Change – **Group 3 will be selected**

If the Leader is doing 2 recurrent mistakes on the "&1&2" and of the "&3&4" elements like Kick to fast and lifting the knee (no triple steps) – **Group 2 will be selected**

	Groupe 1	Groupe 2	Groupe 3	Groupe 4	Groupe 5	
	0-1	2	3	4	5	
RHYTHM / FOOT TECHNIC Mark from 0 to5	3 Recurrent Mistakes	2 Recurrent Mistakes	1 Recurrent Mistakes	No Recurrent Mistake + mistakes sometimes	Perfect	
	Girl Boy	Girl Boy	Girl Boy	Girl Boy	Girl Boy	
Kick to early on count 1						
Kick change instead of doing kbc						
Not emphazising on 2, 4 and 6						
Too long floor contact time						
Too late in the rhythm						
Too early in the rhythm						

Lead and Follow – Basic Dancing – Harmony (0-5)



0-5 Lead&Follow, Basic Dancing, Harmony

0-2 low level (three recurrent mistakes), 3 medium low level (two recurrent mistakes),

4 medium level (two recurrent mistakes), 4.5 good (mistakes sometimes), 5 high level

Basic dancing, Lead & Follow and Harmony sub-criteria will be judged all together and the judge must consider the complexity of all dance movements.

The Lead and Follow is evaluated by the judge when the couple is doing basic dance figures, advanced basic dances figure and highlight dance figures.

Ref.No: JR_0002_2.2 Page 5/12



The judge will evaluate leader and follower individually and by couple during the entire round and will assess recurrent mistakes (per row) as listed on the table below (Marks from 0-5).

Group 5 => If the judge does not see any mistakes

Group 4 => If the judge does not see any recurrent mistake but only sometimes some mistakes on the guidelines table

Group 3 => If the judge sees 1 recurrent mistake on 1 row of the guidelines table

Group 2 => If the judge sees 2 recurrent mistakes on 2 rows of the guidelines table

Group 1 => If the judge sees 3 or more recurrent mistakes on 3 rows of the guidelines table

Judge will add marks for the leader and follower and divide by 2 to have the reference mark for the Lead and Follow, Basic Dancing, Harmony criteria

	LEAD & FOLLOW BASIC DANCING - HARMONY Mark from 0 to 5	Groupe 1 0-1 3 Recurrent Mistakes		0-1 2 3 Recurrent 2 Recurrent Mistakes Mistakes		Groupe 3 3 1 Recurrent Mistakes		Groupe 4 4 No Recurrent Mistake + mistakes sometimes		Groupe 5 5 Perfect			
Н		Girl	Boy	Girl	Boy	Girl	Boy	Girl	Boy	Girl	Boy		
1	Insufficient frame: Not good connection Points, Variable connection Too high pulse Too soft or hard lead Too long stretch Shoulder gets out of natural position												
2	Positioning of the leader												
3	Too early or late leading Girl dance on her own/dance before lead												
4	No good Body, Arms, Head positions No good weight Transfer												
5	Not in harmony with each other 1 person "out dancing" the other Not same movement												

Ref.No: JR_0002_2.2 Page 6/12



Dance Performance (0-4)



For the Dance Performance the judge will provide a mark from 0 to 4 if the couple meet below criteria.

0-4 Dance Performance

(0-1 low level, 2 medium low level, 3 medium, 3.5 good, 4 high level)

- The overall impression is decisive

Note. The overall impression is decisive.

- Showmanship & Charisma
- Facial and body expression
- Joy of dancing, Fun
- Easy execution, relaxed, smooth, Self Confidence
- Playing characters, attitude
- Clean and in harmony
- General overall look is excellent
- Is carried out in a professional manner
- Utilizing the floor
- The judge will give marks as follows:

Bonus (0,5-1)



Afterwards, the judge can give a bonus for a medium or high level of variety and complexity of basic dance figures, steps variations and high level of Lead & Follow of 0,5 or 1.

0-1 Bonus Basic Figures

(0 no bonus, 0,5 good, 1 high level) - Variety of basic figures

To evaluate the Bonus the judge has to consider the following aspects:

- Variations on steps 6 count beat
- Variety of change places
- Variety of spins
- Variety of Sugar Push

Ref.No: JR_0002_2.2 Page 7/12



3 Dance Figures

For the Dance Figures leader and follower are evaluated together. The level of complexity in the figures must be considered by the judge.

Marks from 0 to 10 will be determined by adding all marks assigned on step 1 + 2 + 3

Execution - (0-5)



0-2 low level, 3 medium low level, 4 medium level, 4.5 good, 5 high level

Judge will evaluate each dance figure and will provide marks for the execution of the figures as above.

Whatever the number of figures is executed by the couple a maximum of 5 can be provided by the judge for the execution of the figures

Difficulty and Variety – (0-4)



0-1 low level, 2 medium low level, 3 medium, 3.5 good, 4 high level

- Judge will evaluate the difficulty and variety of all dance figures executed during the round by the couple and will provide marks as above.
- To have a good variety of figures the couple needs to take in account the type of the dance figure (different style) but as well the different dimension (in the floor, in the air, occupation of the stage, etc.)

Bonus - (0,5-1)



0 no Bonus, 0.5 good, 1 high level

- Judge can give a bonus of 0.5 or 1 for extraordinary amazingly "danced" figures.
- Numbers of Figures
- If a couple dances less than 3 dance figures (highlight/advanced) up to 2nd round of qualification or less than 4 dance figures (highlight and advanced) from quarter final on the judge has to follow the rules and can give maximum 2 for the execution part and maximum 2 for the difficulty and variety part.
- If a couple dances three or more side by side figures, only two, which are compliant with the rules can be judged. The additional side by sides are evaluated with 0.

Numbers of Side By Side

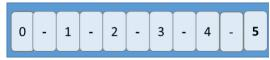
- Slow => Max 1, with a max length of 4X8
- Fast => Max 2, with max length of 4X8 and the other 2X8

Ref.No: JR_0002_2.2 Page 8/12



4 Music Interpretation

With Advanced and Highlight Dance Figures (0-5)



0-2 on the last bar (low level), 3-4 on the music structure (medium),

4.5 connected to the music (good), **5** on the structure and connected to the music (high level)

- For the Music Interpretation with Advanced and Highlight Dance Figure the leader and follower are evaluated together.
- Interpretation of music means fitting the dance with all its complexity to the music being played.
- The judge needs to take in account only the **Dance Figures (DF) and not the Spontaneous Music Interpretation** done by the couple to wait for the end of the structure of the music. Remark, in this case the judge will not provide as well any mark for the spontaneous interpretation.

The judge will assess how the dance figures are brought to the music and will follow the following rules:

- 1) Perfectly on the music structure and connected to the music (5)
- This means that the couple needs to finish dance figures on the **last beat** of the **chorus** and to select the right figure to match spontaneously various music elements and breaks
 - 2) Not on the music structure but perfectly connected to the music (4) Example:

The couple is performing dance figures not at all on the music structure but perfectly connected to the music.

This means that the music is telling something and the couple can highlight with a dance figure.

3) Perfectly on the music structure and not connected to the music – (2-3) Example:

The couple dances an acrobatic figure beginning on 1 of the last eight count of the chorus. The follower lands on 7 so the couple is perfect in the structure. But the music has, a break beginning on 5 and the follower lands on 7 then the couple is in structure but not connected to the music

4) On the last bar of the music structure – (0-1) Example:

The couple is performing a dance figure and the end of the dance figure is **on** the beat 5 of the last 8 beat count of the chorus. The couple will improvise some movements on the beat 6, 7 and 8 to wait the end of the music structure.

Ref.No: JR_0002_2.2 Page 9/12



Spontaneous Interpretation (0-4)



0,5-2 connected to the music 1 dancer (**0-1** low level, **2** medium), **3-4** connected to the music both dancers (**3.5** good, **4** high level)

For the Spontaneous Music Interpretation leader and follower are evaluated separately and as a couple.

Judge needs to take in account the intro of the music, any movements from the body (Head, arms, feet's ...) that match the music (Lyrics or Instruments)

The judge will assess how the spontaneous interpretation has been done and if it fit the music and will follow the following rules:

- Perfectly connected to the music Both dancers (3-4)
 Note: If the couple is doing always the same kind of movements the max mark provided by the judge will be 2
- 2) Perfectly connected to the music 1 dancer (0-2)

Bonus (0,5-1)



0 no Bonus, 0.5 good, 1 high level

- Judge can give a bonus of 0.5 or 1 for extraordinary amazingly "interpreted" figures.


Ref.No: JR_0002_2.2 Page 10/12



5 Short summary of all categories

Boogie Woogie Basics

Woman



Man



0-5 Rhythm/Foot technique

0-2 low level (three recurrent mistakes), 3 medium low level (two recurrent mistakes),

4 medium level (one recurrent mistakes), 4.5 good (mistakes sometimes), 5 high level

Lead&Follow, Basic Dancing, Harmony, Dance Performance



0-5 Lead&Follow, Basic Dancing, Harmony

0-2 low level (three recurrent mistakes), 3 medium low level (two recurrent mistakes),

4 medium level (two recurrent mistakes), 4.5 good (mistakes sometimes), 5 high level

0-4 Dance Performance

(0-1 low level, 2 medium low level, 3 medium, 3.5 good, 4 high level)

- The overall impression is decisive

0-1 Bonus Basic Figures

(**0** no bonus, **0,5** good, **1** high level) - Variety of basic figures

Dance Figures (How do they present)



0-5 Execution (0-2 low level, 3 medium low level, 4 medium level, 4.5 good, 5 high level)

0-4 Difficulty, Variety (0-1 low level, 2 medium low level, 3 medium, 3.5 good, 4 high level)

0-1 Bonus (**0** no Bonus, **0.5** good, **1** high level)

Music Interpretation (What do they present)



0-5 Interpretation with Highlights and advanced basic

0-2 on the last bar (low level), **3-4** on the music structure (medium), **4.5** connected to the music (good), **5** on the structure and connected to the music (high level)

0-4 Spontaneous Interpretation

0,5-2 connected to the music 1 dancer (**0-1** low level, **2** medium), **3-4** connected to the music both dancers (**3.5** good, **4** high level)

0-1 Bonus (**0** no Bonus, **0.5** good, **1** high level)

Ref.No: JR_0002_2.2 Page 11/12





This booklet may not be reproduced or translated in whole or in part in any manner without the permission of The World Rock'n'Roll Confederation Presidium.

Ref.No : JR_0002_2.2 Page 12/12